



Before using the product, please thoroughly read this manual and keep it for future reference.

### **⚠** CAUTION

- Do not use a damaged rubber band.
- Stop your bicycle to operate the switch.
- · Keep the light away from children.
- · Charging, discharging, and storing in high temperatures will cause the rechargeable battery to deteriorate faster. Do not place the light inside a vehicle or near a heater.
- This product is water-resistant under normal daily use and can be used in the rain. However, do not intentionally submerge it in water.

### **⚠PRECAUTIONS ON CHARGING**

- We recommend using 500+mA (USB2.0) USB battery charger.
- · Avoid charging in direct sunlight or in a vehicle parked under direct sunlight, and make sure to charge only when the ambient temperature is between 5 and 40°C (41°F and 104 °F).
- Before charging, be sure that no dust or other foreign objects attach to the USB plug.
- Do not subject the light to vibrations while charging.
- · When your PC is in sleep state, the unit cannot be charged.
- Once charging is complete, be sure to disconnect the USB plug.
- Charging and lighting times are approximate values, and will vary by environmental and user conditions.
- If the illumination time is significantly reduced even after proper charging, the rechargeable battery may be nearing the end of its service life. Dispose of the battery as described in "PRECAUTIONS ON DISPOSAL"

### **ASTORAGE PRECAUTIONS**

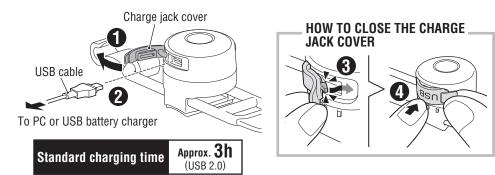
Do not store the light when fully charged. When the light will not be used for a long period of time, make sure the battery is almost empty and the storage location is not hot or humid.

In addition, charge the battery for about 10 minutes every six months.

### **⚠PRECAUTIONS ON DISPOSAL**

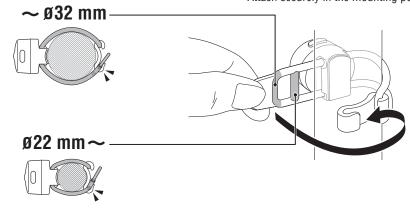
When disposing of the light unit, remove the internal rechargeable battery and dispose of it according to local regulations.

# HOW TO CHARGE



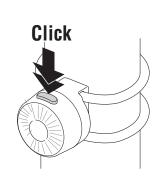
# 2 HOW TO MOUNT

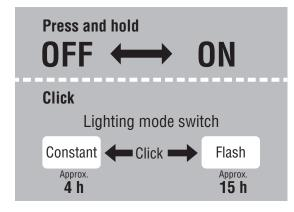
Attach securely in the mounting position.



# 3 HOW TO USE

The light will turn on in the lighting mode previously selected.





#### SPECIFICATIONS =

Batterv : Rechargeable lithium-ion battery (80 mAh)

Temperature range :  $14 \,^{\circ}F - 104 \,^{\circ}F (-10 \,^{\circ}C - 40 \,^{\circ}C)$ 

Dimensions/weight : 1-7/64" x 1-7/64" x 1-1/16" (28 x 28 x 27 mm) / 0.63 oz (18 g) (Including batteries)

\* The specifications and design are subject to change without notice.

## SPECIFICATIONS =









# LIMITED WARRANTY =

2-year Warranty: Light unit only CatEye products are warranted to be free of defects from materials and workmanship for a period of 2 years from original purchase. If the product fails to work during normal use, CatEye will repair or replace the defect at no charge. Service must be performed by CatEve or an authorized retailer. To return the product pack it carefully and enclose the warranty certificate (proof of purchase) with instruction for repair. Please write or type your name and address clearly on the warranty certificate. Insurance, handling and transportation charges to CatEye shall be borne by person desiring service. For UK and REPUBLIC OF IRELAND consumers, please return to the place of purchase. This does not affect your statutory rights.

Please register your CatEye product on the website.

http://www.cateye.com/en/support/regist/

## CAT EYE CO., LTD.

2-8-25, Kuwazu, Higashi Sumiyoshi-ku, Osaka 546-0041

Japan Attn : CATEYE Customer Service

Section

(06)6719-6863 Phone (06)6719-6033 E-mail support@cateye.co.jp http://www.cateye.com [For US Customers]
CATEYE AMERICA, INC.

2825 Wilderness Place Suite 1200, Boulder CO 80301-5494 USA

303.443.4595 Toll Free : 800.5.CATEYE 303 473 0006 E-mail : service@cateye.com